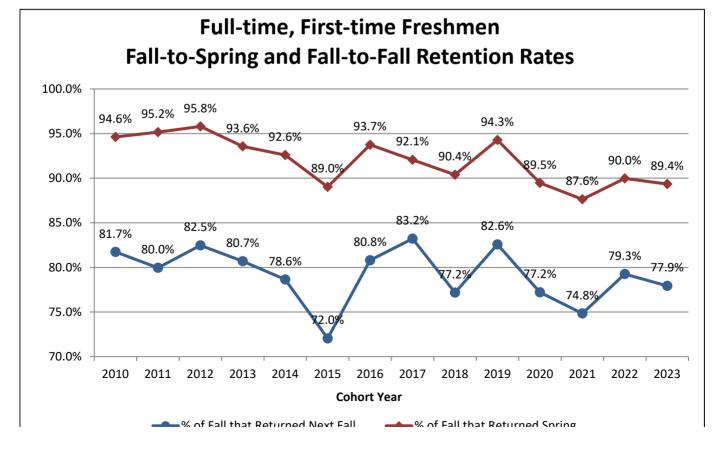
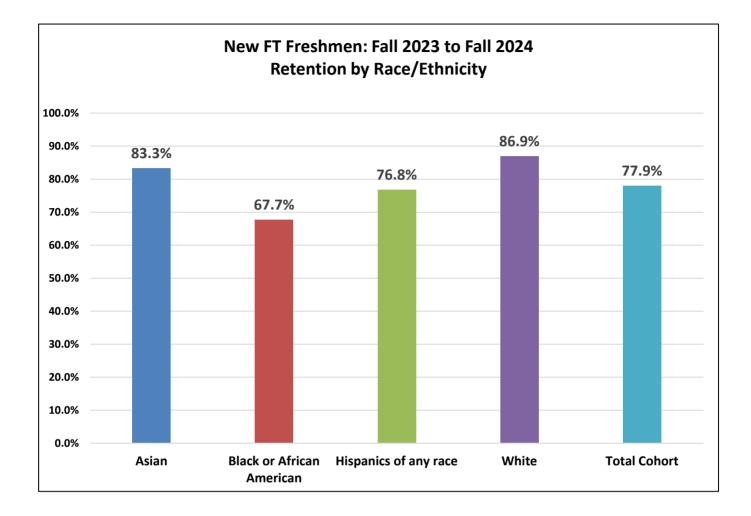
FALL-TO-SPRING and FALL-TO-FALL RETENTION RATES: ENTERING FIRST-TIME FULL-TIME FRESHMEN FALL 2010 TO FALL 2023 COHORTS

					% of Fall that
Fall Term			% of Fall that		Returned Next
Cohort	Enrolled Fall	Returned Spring	Returned Spring	Returned Fall	Fall
2010	427	404	94.6%	349	81.7%
2011	414	394	95.2%	331	80.0%
2012	405	388	95.8%	334	82.5%
2013	497	465	93.6%	401	80.7%
2014	473	438	92.6%	372	78.6%
2015	483	430	89.0%	348	72.0%
2016	495	464	93.7%	400	80.8%
2017	441	406	92.1%	367	83.2%
2018	447	404	90.4%	345	77.2%
2019	419	395	94.3%	346	82.6%
2020	465	416	89.5%	359	77.2%
2021	461	404	87.6%	345	74.8%
2022	598	538	90.0%	474	79.3%
2023	648	579	89.4%	505	77.9%

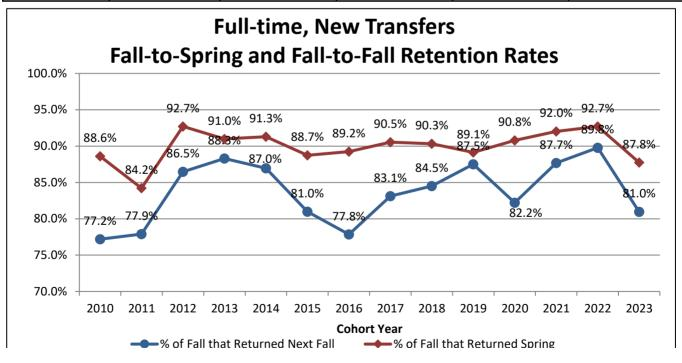


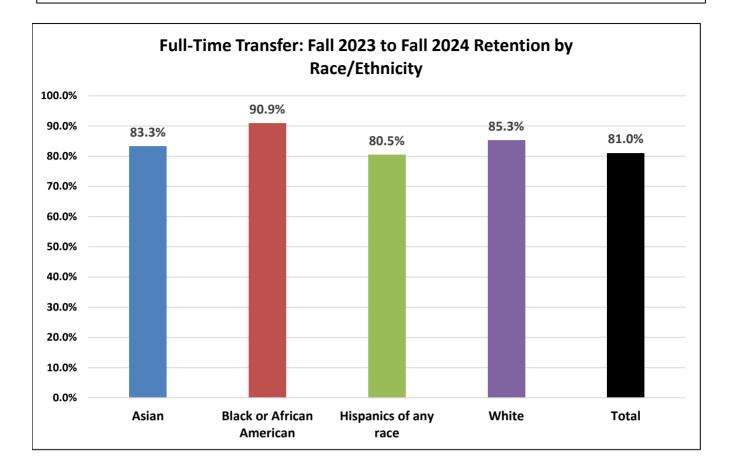
Prepared by the Office of Institutional Effectiveness, 9/17/2024



FALL-TO-FALL RETENTION RATES: ENTERING FULL-TIME TRANSFER STUDENTS FALL 2010 TO FALL 2023 COHORTS

				Returned	% of Fall that
Fall Term			% of Fall that	and/or	Returned Next
Cohort	Enrolled Fall	Returned Spring	Returned Spring	Graduated Fall	Fall
2010	114	101	88.6%	88	77.2%
2011	95	80	84.2%	74	77.9%
2012	96	89	92.7%	83	86.5%
2013	111	101	91.0%	98	88.3%
2014	138	126	91.3%	120	87.0%
2015	142	126	88.7%	115	81.0%
2016	158	141	89.2%	123	77.8%
2017	148	134	90.5%	123	83.1%
2018	155	140	90.3%	131	84.5%
2019	184	164	89.1%	161	87.5%
2020	163	148	90.8%	134	82.2%
2021	138	127	92.0%	121	87.7%
2022	137	127	92.7%	123	89.8%
2023	147	129	87.8%	119	81.0%





FALL-TO-FALL RETENTION RATES: ALL ENTERING TRANSFER STUDENTS FALL 2010 TO FALL 2023 COHORTS

Fall Term			% of Fall that	Returned and/or	% of Fall that Returned Next
Cohort	Enrolled Fall	Returned Spring	Returned Spring	Graduated Fall	Fall
2010	120	106	88.3%	91	75.8%
2011	102	84	82.4%	78	76.5%
2012	105	95	90.5%	88	83.8%
2013	125	108	86.4%	105	84.0%
2014	144	132	91.7%	125	86.8%
2015	151	134	88.7%	120	79.5%
2016	166	147	88.6%	127	76.5%
2017	152	138	90.8%	127	83.6%
2018	159	143	89.9%	134	84.3%
2019	197	174	88.3%	168	85.3%
2020	176	158	89.8%	143	81.3%
2021	143	131	91.6%	125	87.4%
2022	142	130	91.5%	126	88.7%
2023	155	134	86.5%	122	78.7%

